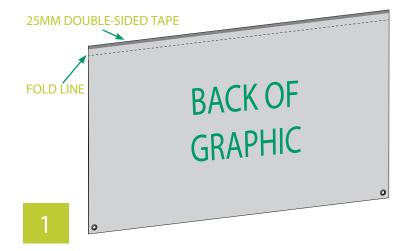


01256 768178

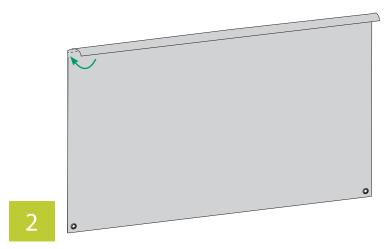
www.cokerexpo.co.u

ATTACH A GRAPHIC TO THE COFFEE TIME CROSS ARMS

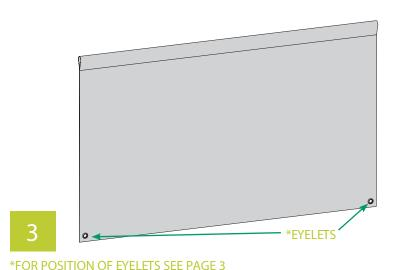




Apply 25mm double-sided tape to rear top edge of graphic.



Fold graphic to create two pole pockets with a 75mm internal height.



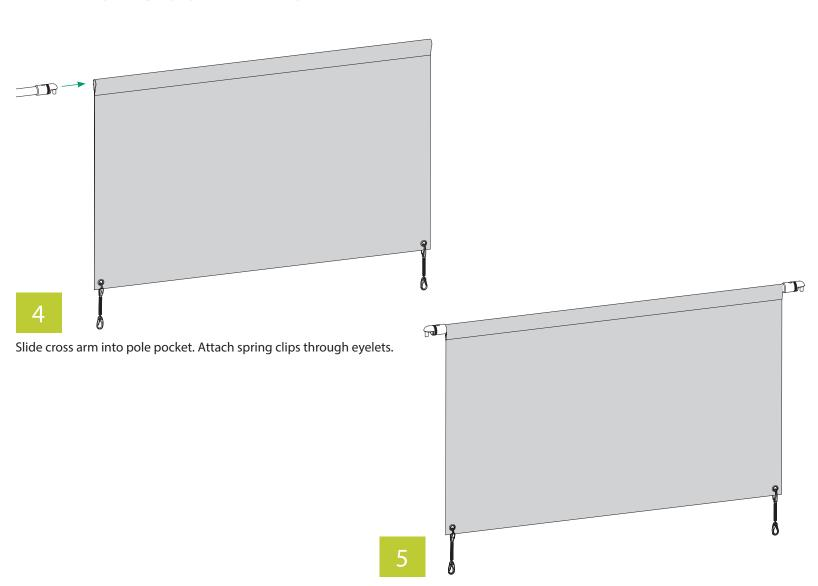
IMPORTANT NOTE: THE ABOVE METHOD SHOWS HOW TO CREATE A POLE POCKET USING DOUBLE-SIDED TAPE. HOWEVER OTHER METHODS OF CREATING A POLE POCKET CAN BE USED.

Issue 1 - April 2014



ATTACH A GRAPHIC TO THE CROSS ARMS







COFFEE TIME CAFE[®] BANNER GRAPHIC PANEL SIZES

